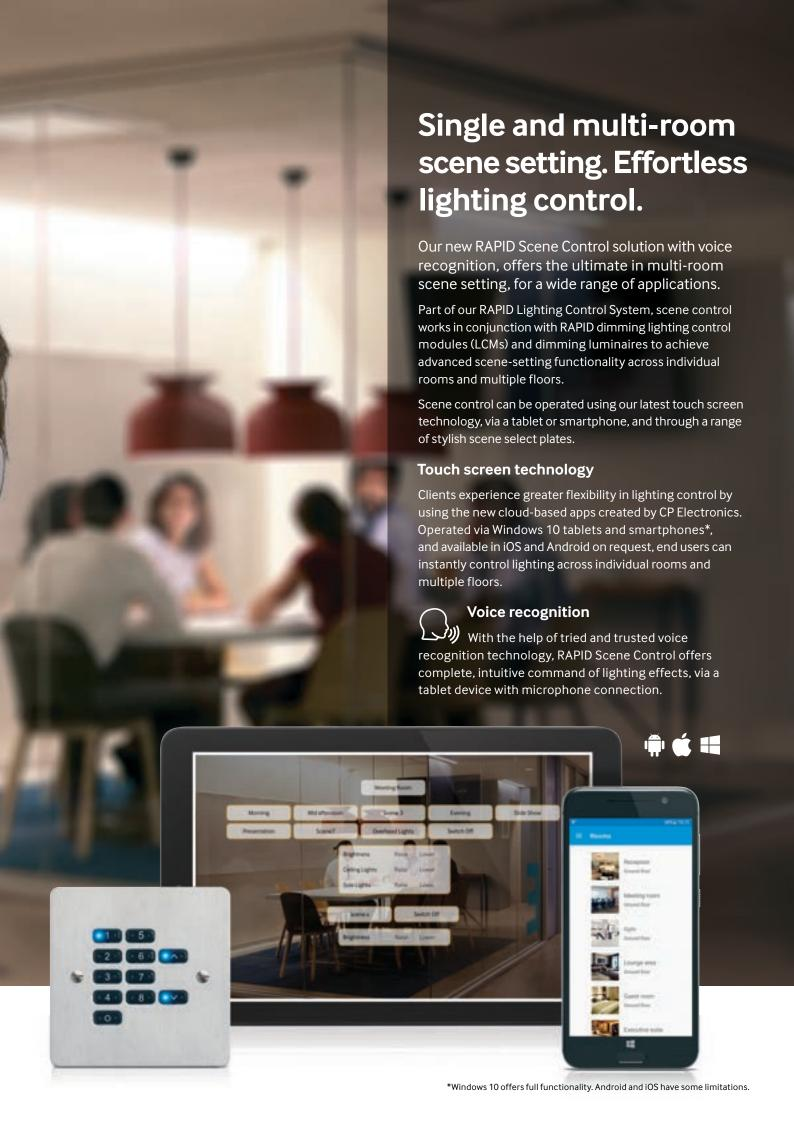
RAPID Scene Control

Single and multi-room scene setting







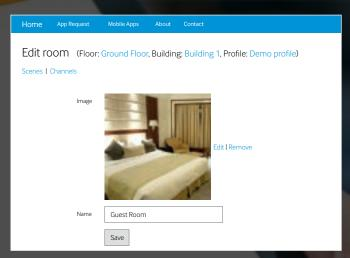
Scene control configured to end user specification



As part of our commissioning process, we create a unique personal profile for clients and configure the system to their exact requirements. Through the app, occupants can view the rooms that can be controlled, and select a room to instantly set the scene.

Room set-up:

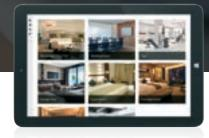
Clients can go to 'Settings' to configure the app. Room images can be set as background and touch screen buttons, created for different scene-setting within a room*.



Easy app customisation

Once the profile has been created, the client has the option to customize various elements. Through 'Settings', end users can:

- Update the background colour of the app
- Switch between different rooms
- Download profile settings from the cloud or a standalone
 XML file to an authorized device.

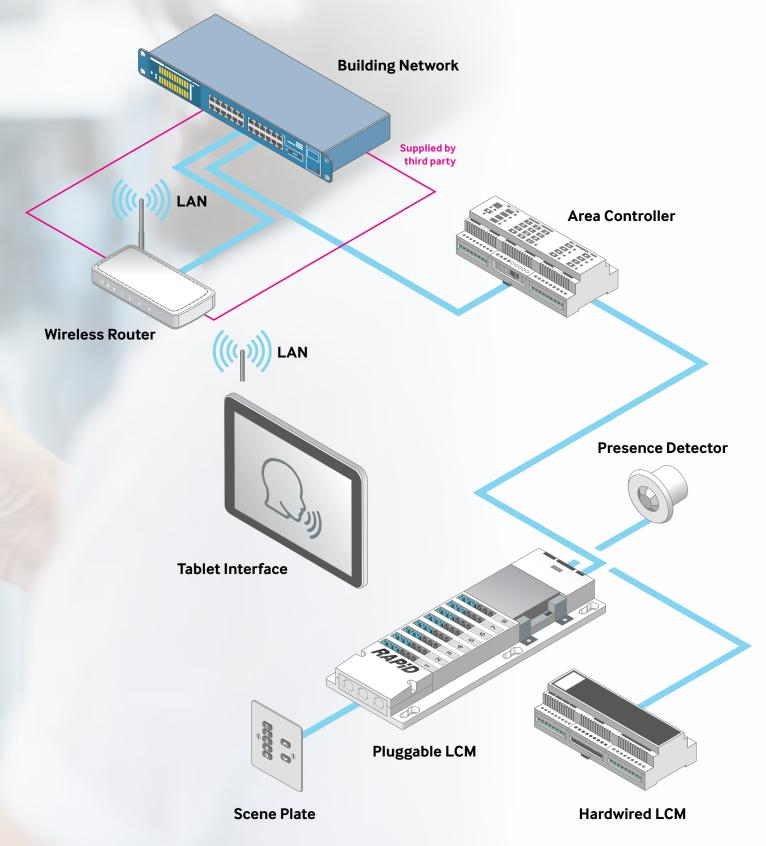


EBR-TS-WIN

RAPID touchscreen with wall bracket. Windows

 $[\]hbox{* Functionality only available on Windows 10.}\\$

Typical RAPID Scene Control system layout



For more information on our range of RAPID products, please see www.cpelectronics.co.uk/rapid

Scene control through RAPID scene select plates

As part of our RAPID Lighting Control System, scene control can be operated through touchscreen technology, as well as our stylish range of scene select plates.

Our scene select plates can be programmed to meet end user's lighting requirements so scene control can be achieved by an end user within a room.

There are a range of button and plate finishes available:







Stainless Steel

Polished Brass

The RAPID scene setting plate range provides the following features:

- Up to 8 separate scene settings
- Up/down override
- Adjustable fade rates of up to 99 minutes for each scene
- Room divide capability
- Support for up to 99 individual dimming circuits
- IR support for scene selection and programming
- Keypad scene programming.

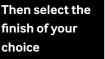
Select a scene plate with your configuration



+

choice of button

choice



PLA-S-S2-1S-W

1 scene cover plate, white




PLA-S-S2-1S-SS

1 scene cover plate, stainless steel



PLA-S-S2-1S-PB

1 scene cover plate, polished brass



2 Scene

EBR-MS-S2-2SM-B

2 scene and modifier select plate



PLA-S-S2-4S-W

2 scene and modifier cover plate, white



PLA-S-S2-4S-SS

2 scene and modifier cover plate, stainless steel



PLA-S-S2-4S-PB

2 scene and modifier cover plate, polished brass





4 Scene

EBR-MS-S2-4SM-B

4 scene and modifier select plate





PLA-S-MS-S2-4SM-W

4 scene and modifier cover plate, white



PLA-S-S2-4SM-SS

4 scene and modifier cover plate, stainless steel



PLA-S-S2-4SM-PB

4 scene and modifier cover plate, polished brass



8 Scene

EBR-MS-S2-8SM-B

8 scene and modifier select plate



PLA-S-S2-8SM-W

8 scene and modifier cover plate, white



PLA-S-S2-8SM-SS

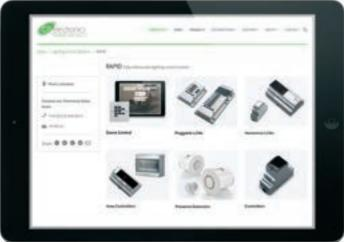
8 scene and modifier cover plate, stainless steel



PLA-S-S2-8SM-PB

8 scene and modifier cover plate, polished brass





Additional services



















Brent Crescent, London NW10 7XR, UK +44 (0)333 900 0671 info@cpelectronics.co.uk www.cpelectronics.co.uk

connect with us







